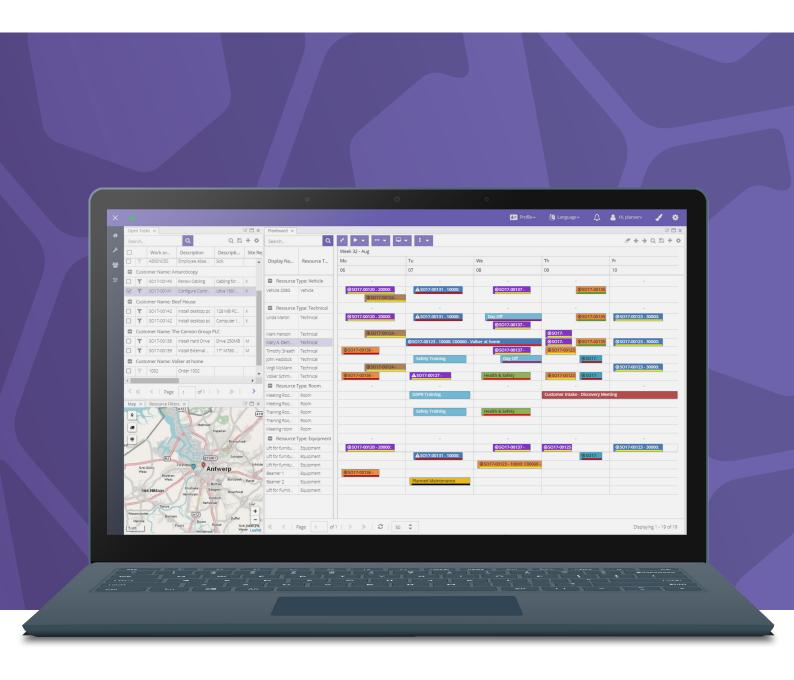
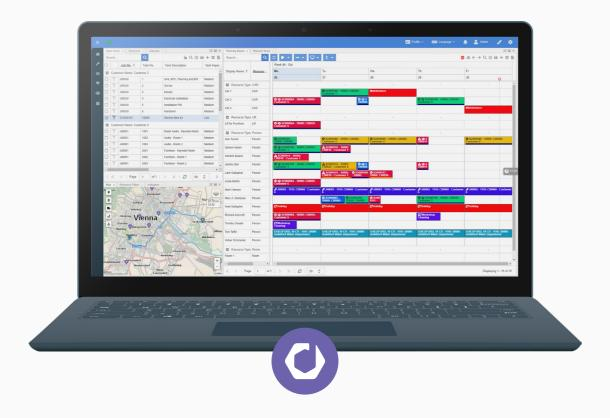
O dime.scheduler



GRAPHICAL PLANNING SOFTWARE FOR MICROSOFT DYNAMICS

www.dimescheduler.com

Stop Puzzling. Start Planning.



Dime.Scheduler is a powerful and flexible graphical resource and project planning solution for the Microsoft Dynamics product suite.

This versatile solution lets you schedule jobs, service orders, production and assembly orders, projects, sales orders, absences and any other kind of work that needs to be planned.

Boasting a modern and intuitive interface, you can tailor Dime. Scheduler to your method of working and organize your tasks by grouping, sorting, filtering them in multiple panels, and dragging them onto one of the planning boards.

This centralized planning tool enables you to achieve an instant overview of the capacity and whereabouts of your workforce. An integrated and interactive map grants you location-related information to optimize routes and reduce travel time and costs, and the capacity pivot grid allows you to quickly detect bottlenecks in the schedule of your resources.

A real-time, bi-directional message flow with your ERP, CRM, or LoB applications guarantees a single version the truth.

One flexible tool

Whether you need a simple planning tool or a more comprehensive planning solution, Dime. Scheduler has been built to work with you as you scale your business.

You can plan any kind of resource and any kind of task in Dime. Scheduler. It's no surprise that it is widely used in different industries.

If you...

- run a project business or service department
- plan repairs and replacement equipment
- manufacture products that require servicing
- share resources with numerous departments or regions
- run multiple outlets across the country
- coordinate employees, tools, and meeting rooms

...Dime.Scheduler can easily handle all of your planning requirements!

Whereas many planning solutions limit themselves to just one business aspect, Dime.Scheduler manages resource allocation and project planning for all business units or teams within your organization. Moreover, it integrates perfectly with your back-office applications.

The result is one seamless planning solution...

- for all of your resources and project plans
- that communicates and links to all applications
- for various departments and business areas







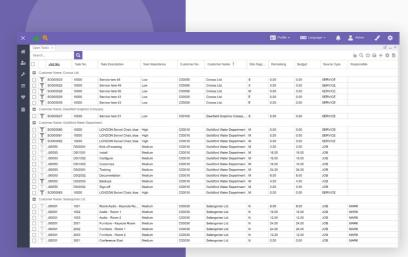


Resource Planning

FIND A TASK

The open task list shows all tasks that have yet to be planned. You can quickly find what you are looking for by grouping, sorting, filtering, and searching in that list.

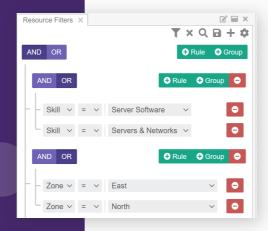
Add columns easily and include additional details such as customer name, region, task type, or any other information that helps you better structure your list of unplanned work.





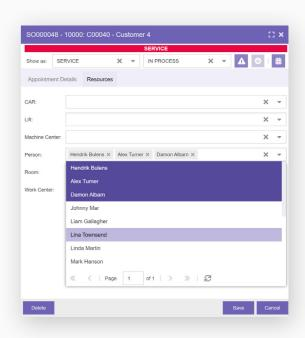
FIND A RESOURCE

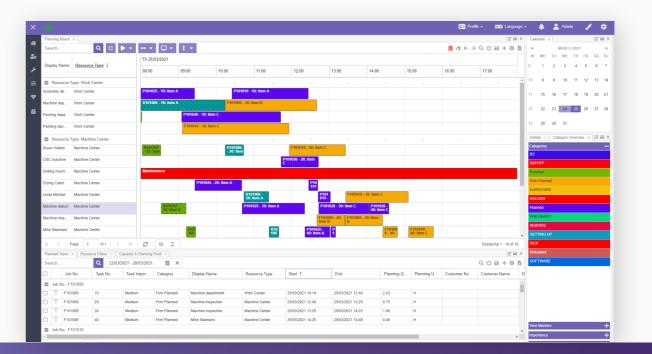
The planning board provides an overview of the resources, along with their current status and availability. The list can easily be filtered to only display the resources that meet specific criteria, such as skills, certifications, languages, regions, loading capacity, or any other specifications that you define for a resource. These filters expedite the resource allocation and are an essential tool to finding the right resource for the task at hand.



PLAN A TASK

Plan tasks simply and efficiently by dragging and dropping them on the planning board. This will instantly send information to your back-office application, thereby updating the resource allocation and planning lines. All changes, such as adding resources or altering a date or duration, are automatically synchronized with your back-office application in real time.

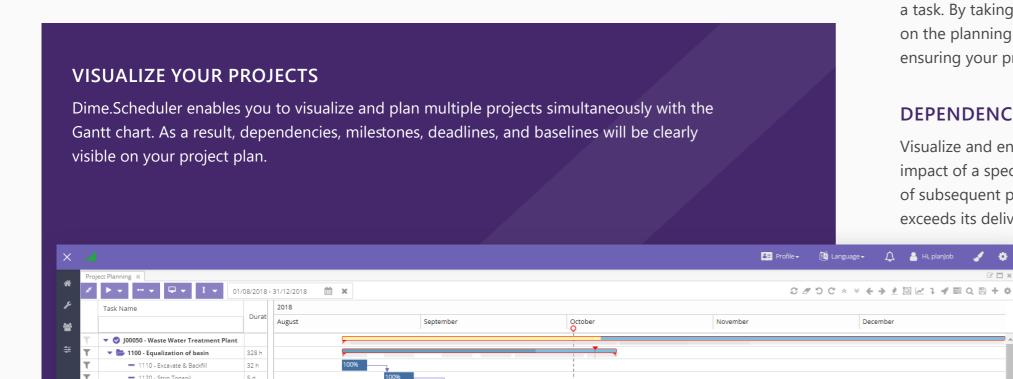




GET AN OVERVIEW

Review your planning schedule using a high-level monthly or weekly overview. Alternatively, drill down to a more detailed daily view. Dime. Scheduler uses multiple visual indicators to reflect task attributes such as type, status, category, and importance to help you see the big picture.

Project planning with the Gantt chart



Week 40 - Oct

ASSIGN RESOURCES

☑ □ x

Ø ← → Q 🖺 + ❖

Displaying 1 - 11 of 11

Week 41 - Oct

Link your project plan to your resource planning by assigning one or more resources to a task. By taking project-specific calendars into account, appointments can be created on the planning board and simultaneously checked against your business rules, thereby ensuring your project plan is realistic and feasible.

DEPENDENCIES AND CONSTRAINTS

Visualize and enforce task predecessors, successors, and constraints. Analyze the impact of a specific task change on others, and how it may even impact the schedule of subsequent projects. Additionally, receive pop-up messages when a task or project exceeds its delivery date or begins too early.

WHAT-IF ANALYSIS

With the Gantt chart, you can check the critical path of your project. Move your project tasks around and evaluate multiple scenarios with different outcomes, all while respecting the existing dependencies and constraints. When you are entirely satisfied with the desired outcome, you can then choose to confirm and update all related appointments.

SCHEDULING MODES

Make use of the numerous planning modes to determine the duration of project tasks. Set a fixed duration or let the effort required for a task determine the actual duration based on the number of assigned resources. Alternatively, use a dynamic scheduling mode to distribute the task workload among the assigned resources.

1130 - Form & Pour Slab

- 1140 - Form & Pour Walls

= 1160 - Paint & Finishes

- 1220 - Set Pums & Vault

🔻 📂 1200 - Pump Station - 1210 - Set Precast station

▼ 🎥 1300 - Control Building

- 1310 - Por Footings

Work ... Tas... Description

Customer Name: Guildford Water Department GUILDF... 1130 Obtaining Customer A...

↑ ▼ 100050 1110 Excavate & Backfill

1 100050 1210 Set Precast station

3 T J00050 1220 Set Pums & Vault

Customer Name: Selangorian Ltd.

▼ J00050 1230 Piping

5 d

5 d

6 d

560 h

5 d

Q 🖺 🛨 🌣 Search.

▲ Display Na... Resource Type

Consultant

Glenn Fidich

[Jack Daniels

[Johnny Walker

Meeting Roo...

Meeting Roo... Training Roo... Room

Training Roo... Room

Map





VISUALIZE ANYTHING

Dime. Scheduler comes equipped with an embedded map that displays the home, office, and warehouse addresses of your employees and assets, as well as customer locations and where tasks must be executed.



ASSET TRACKING

With GPS tracking, you will always know who to call when that urgent or last-minute change request comes in. Send GPS coordinates from a mobile application or tracking device and see the real-time positions of your resources on the map.

Do you have a rental business or expensive equipment scattered across multiple locations? Our real-time tracking feature enables you to see precisely where your assets are at every moment.



MARKERS

Customize pin colors to differentiate resources with specific skills, or label urgent tasks that merit higher priority. These visual aids can speed up your planner's decision-making process.



ROUTING

Dime. Scheduler can calculate travel times and distances between unplanned tasks, planned tasks, and resources. This helps your planner schedule the most efficient route, regardless of whether it is a single trip or an entire route.



TRAFFIC

The embedded map can also display real-time traffic information, which can help you avoid traffic and save your business time and money.



ADD A FILTER TO ANY FIELD

All fields and column headers in your task or resource list can be used as filters. Filters enable you to focus on subsets of specific tasks or resources for different regions, business units, and departments to produce trimmed-down lists according to your criteria.



DATA-DRIVEN SECURITY

Filters can also be applied to users and user groups to segregate data access rights. Here are some examples of how this powerful combination makes it easy to separate duties and responsibilities.

Departmental segregation

Set up a resource filter per department (e.g., service, production, HR, etc.) and assign resources and users to this department. Users will only see the resources and tasks of that specific department.

For example, when HR approves a holiday request, registers a training event, or signals a staff meeting, these will be immediately included as planned tasks that are visible, but not editable, for members of the service and production departments.

Geographical segregation

Set up a resource filter for zones or regions, and assign resources and users to one or more zones. Users only see the resources and tasks that are assigned to the same zones. Tasks planned in other zones are visible, but not editable.









Integration

BRING YOUR OWN BUSINESS PROCESSES

You tell Dime. Scheduler what to do, not the other way around. Dime.Scheduler adds a graphical planning layer to your business processes. For instance, all actions on the planning board can be checked against your business rules. Accordingly, you can ensure that all actions are fully compliant with organization policies.

LINK YOUR BACK-OFFICE APP

Dime.Scheduler is driven by your back-office data. You select which entities (jobs, service orders, production orders, tasks, resources, custom entities, etc.) are to be used.

Bi-directional message flows ensure that all changes regarding resource allocations are synchronized with the connected backoffice applications and vice versa, all in real time. The visual indicators decorating the appointments instantly reflect changes made to the status or progress of the task.

Dime.Scheduler comes with a standard connector for Microsoft Dynamics 365 Business Central, Microsoft Dynamics NAV and Microsoft Dynamics 365 Customer Engagement.

ACTION URLS



Context-sensitive "Action URLs" can be instantly opened by right clicking on an appointment, resource, task, or pin on the map. From there, you can drill down to the object in the back-office system that is accessible through a web link.

NOTIFICATIONS & WARNINGS

Dime.Scheduler verifies every update against your existing business logic in your backoffice application; thus, you can set up notifications and warning messages to alert your planner, as required. This can prevent or warn against the planning of appointments that are not allowed.

BI-DIRECTIONAL EXCHANGE SYNC

Appointments on the planning board can be synchronized over Microsoft Exchange to the Outlook or Office 365 calendars of your resources. This ensures that employees and contractors have mobile access to their work schedules and tasks, with all details configured in the title and body of their appointments.

Tailored to your method of working

PERSONALIZED INTERFACE

Dime.Scheduler lets you create your own personal user interface. Thus, you decide which components you want to see on screen, in any shape or form. This function enables you to tailor dashboards that can be saved and shared with other users and user groups.

Any user can add, remove, hide, cascade, resize, or move around any component according to their personal needs and preferences.

USER ROLES, GROUPS AND PERMISSION SETS

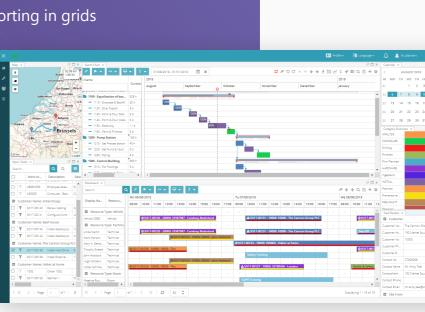
User roles and user groups determine user rights. Every single action within the application is controlled by a permission. This allows for quick and easy creation of permission sets for custom roles.

LOCALIZATION

Dime.Scheduler supports multiple languages and multiple time zones at the user level. The time zone will determine regional settings and influence how date, time and numeric data will appear.

CHANGE EVERYTHING

- Select what components to display
- Choose the fields and grids you want to see
- Define your default filter, grouping and sorting in grids
- Change field labels
- Add hyperlinks in your side menu
- Add or change Action URLs







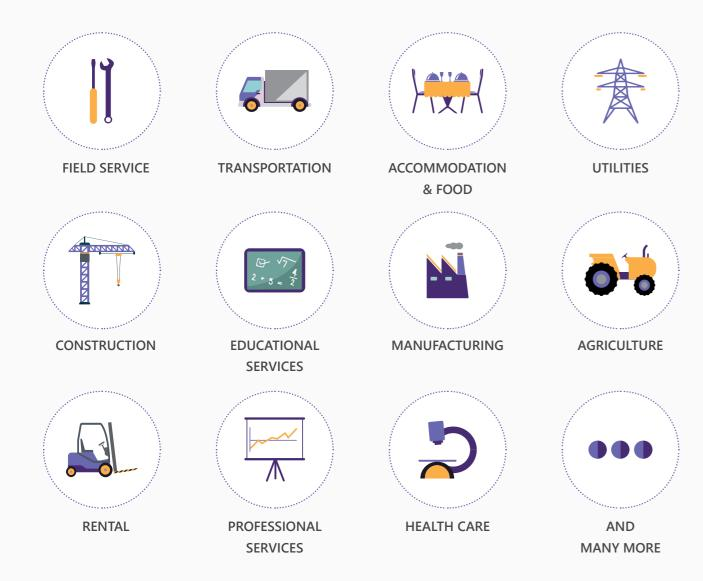


Industry versatility

Whether you need a simple planning tool or a more comprehensive planning solution, Dime. Scheduler has been built to work with you as you scale your business.

You can plan any kind of resource and any kind of task in Dime. Scheduler. It's no surprise that it is widely used in different industries.

Dime.Scheduler is successfully used within:



Check with your ERP partner regarding how to integrate your industry's solution.

Partner training & support

Dime.Scheduler is exclusively sold, implemented, and supported by our global network of certified resellers, all of whom have completed in-depth technical and functional certification training.

They are also your trusted local ERP partner; they know your business and the specifics of your ERP environment. As such, they will install and configure Dime. Scheduler, train your end-users, and offer support as required. Accordingly, all first-line support is handled by a familiar team in your own language.

Testimonials



"Having evaluated several scheduling platforms for Dynamics NAV, we quickly came to the conclusion that Dime. Scheduler from Dime Software was the best fit for us. We pride ourselves on getting to know our customers and their issues first, before we think about products and solutions to position. Dime. Scheduler came out on top in terms of flexibility and ease of configuration for client requirements, while providing a solid and reliable partnership which we can put our trust in."

- David Stonehouse, CEO, Technology Services Group



"After a selection in which we compared three products with a strong integration to NAV we chose for Dime.Scheduler because of several reasons: good and prompt response from the employees from Dime Software when we had auestions, both the service module and the job module from NAV can be planned with Dime.Scheduler and it looked like the most adaptable product."

> - Hans Boerkamp, **Managing Director** Rainbow Crossmedia



"From the wide range of planning solutions, it made perfect sense to choose Dime. Scheduler. Thaze main reasons for choosing Dime Software's graphical resource planning and scheduling tool are its flexibility, userfriendly interface and the fact that it fully integrates with Microsoft Dynamics to fit the needs of our customers."

> - Jan-Cornell van Ekris, Co-Owner and Commercial Director, Boltrics



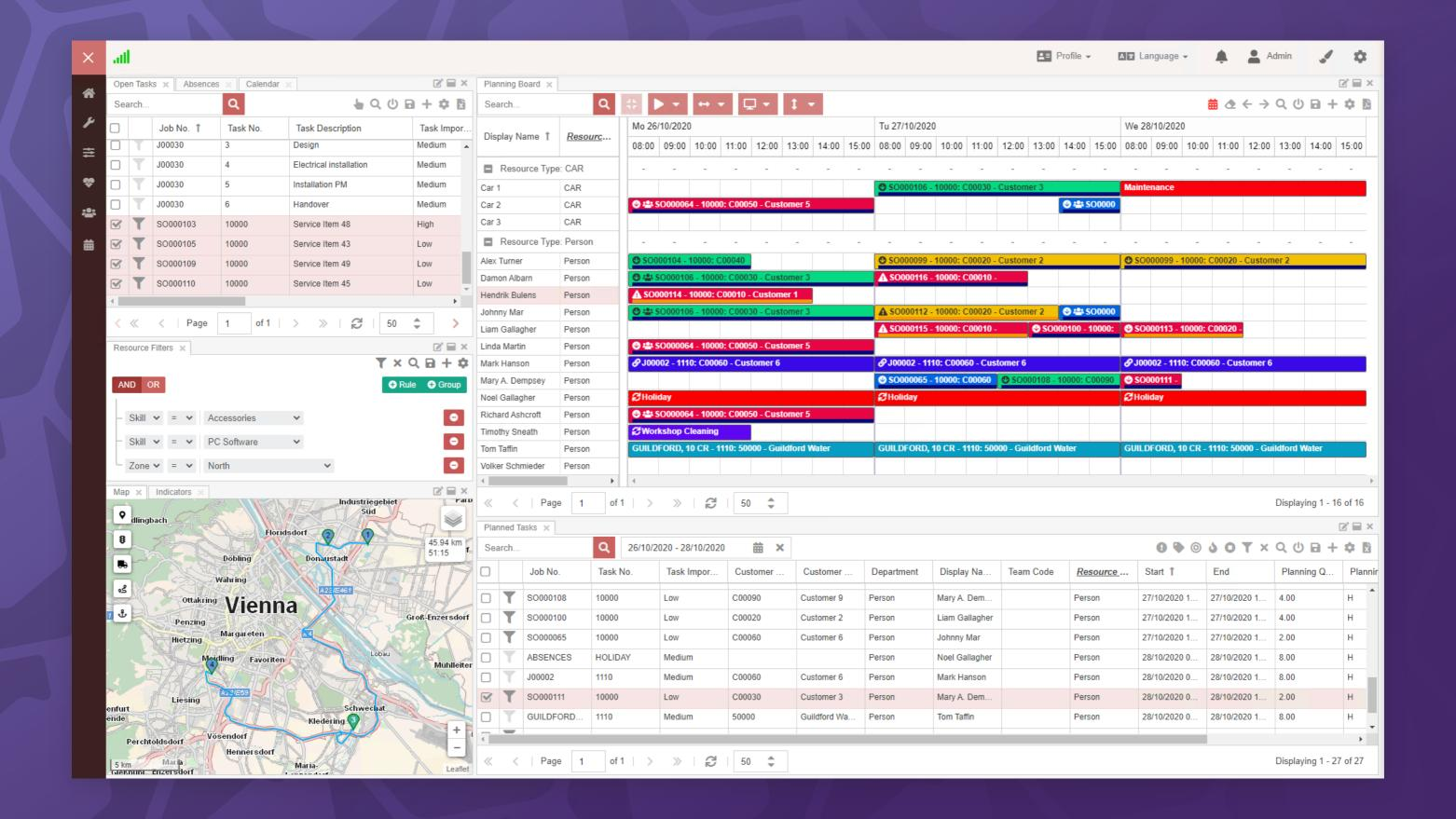
"Dime.Scheduler is an important element in how we run our workshops. The tool allows us to dynamically assign resources such as mechanics and spare parts to tasks, while all elements are linked to Microsoft Dynamics NAV"

- Jos Saman, Planner, Feyter Forklift Services

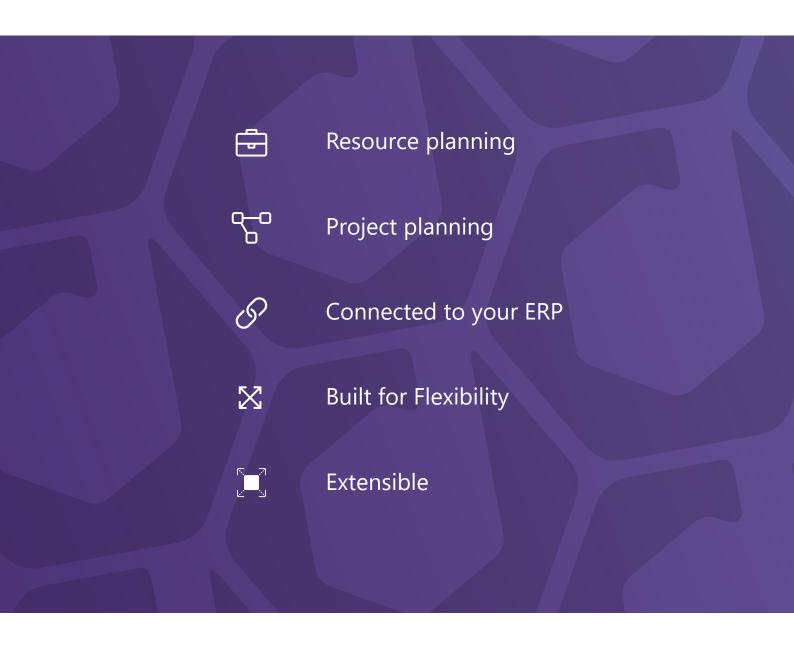








O dime.scheduler





dimesoftware